Lake County Safety Council Thursday, December 9 Meeting



Back to the Basics – Part II:

Emergency Action Plans, Confined Spaces, Powered Industrial Trucks, Hazard Communications and 40 CFR 260-279 Resource Conservation Recovery Act

Event Sponsor



HZW Environmental Consultants

Event Sponsor



Lake Health Occupational Services



Event Sponsor

University Hospitals Employer Solutions Occupational Services



Occupational Health Clinic Locations

Your employees will never be far from a University Hospitals Occupational Health Clinic. With multiple locations, our clinics provide a comprehensive menu of services, including drug and alcohol screenings, physicals, injury and follow-up care, vaccinations and more to meet the unique needs of your organization.

In addition to our full-service Occupational Health Clinics, our UH Urgent Care locations offer acute illness and non-trauma injury care during after-hours and on weekends.

UHhospitals.org/EmployerSolutions

1. UH OCCUPATIONAL HEALTH – ASHLAND 2212 Mifflin Avenue, Suite 215, Ashland 419-281-4440

8 a.m. – 4:30 p.m., Monday through Friday

2. UH OCCUPATIONAL HEALTH – BEACHWOOD 3619 Park East Drive, Suite 205, Beachwood 216-464-6211

7:30 a.m. - 4 p.m., Monday through Friday

 UH OCCUPATIONAL HEALTH – CHARDON 510 Fifth Avenue, Chardon 855-525-3622

8 a.m. – 4 p.m., Monday through Friday Pre-employment physicals: Wednesday and Friday

 UH OCCUPATIONAL HEALTH – MEDWORKS 39000 Center Ridge Road, North Ridgeville 440-329-7490

7:30 a.m. – 4 p.m., Monday through Thursday 7:30 a.m. – 3 p.m., Fridays Appointment only. Pricing may vary.

- UH OCCUPATIONAL HEALTH MENTOR UH Brunner Sanden Deitrick Wellness Center 8655 Market Street, Mentor 855-525-3622

8 a.m. – 8 p.m., Monday through Friday 9 a.m. – 5 p.m., Saturday and Sunday

6. UH OCCUPATIONAL HEALTH – PARMA 6115 Powers Boulevard, Suite 200, Parma 440-743-7373

7:30 a.m. – 4 p.m., Monday through Friday

 UH OCCUPATIONAL HEALTH – PORTAGE 3957 Loomis Parkway, Ravenna 330-297-2385

7:30 a.m. - 4 p.m., Monday through Friday

 UH OCCUPATIONAL HEALTH – WILLOWICK 29804 Lakeshore Boulevard, Willowick 855-525-3622

8 a.m. to 8 p.m., Monday through Friday 9 a.m. to 5 p.m., Saturday





Let us be your health, safety and environmental resource.

in SJJ

www.Safex.us @SafexInc on





IT'S A WHOLE NEW WORLD

Covid-19 induced turnover

Downsizing workforce

Doubling workforce

New responsibilities for current employees

Limited resources

- Lead time shrinkage
- Supply chain delays
- Cash



Safex TODAY I'M GOING TO TALK ABOUT SAFETY BASICS



Emergency Action Planning

Confined Space Entry


Powered Industrial Trucks (Forklift)

Hazard Communication

Resource Conservation Recovery Act (RCRA)







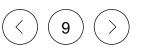
EMERGENCY ACTION PLAN

8



REALISTICALLY, WHAT EMERGENCIES COULD WE HAVE?








Safex TABLETOP PLANNING

Gather a group and talk through all the logistics of each specific emergency.

Outcomes:

- Resources we need
- Training we need
- Policies that need developed
- Communication
- Prevention ideas





TRAINING ON THE EMERGENCY ACTION PLAN

Specific skills for response teams:

- Fire brigade
- First aid, CPR, and AED
- Chemical response

Overall understanding for everyone.

Walk through the response and take head counts.





CONFINED SPACES

Assessment Identification Entry procedures Rescue Training



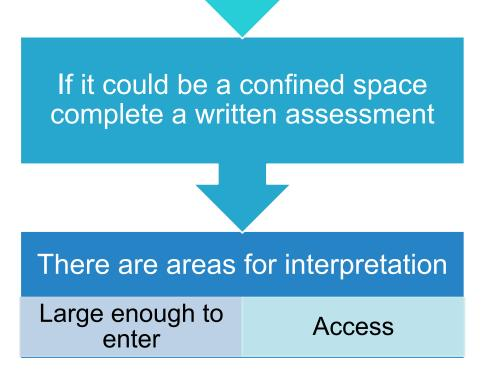






Walk through the entire facility and look at everything

CONFINED SPACE ASSESSMENT






SafeX

BASED ON THE ASSESSMENT

Place labels at the access points.

Develop entry procedures:

- Lockout/Tagout
- Material Removal
- Voltage Testing
- Ventilation





CONFINED SPACE TRAINING

Entry Team Rescue Systems First Aid, CPR, AED Use of Ventilation Air Monitoring and Calibration Respiratory Protection







Safex POWERED INDUSTRIAL TRUCKS



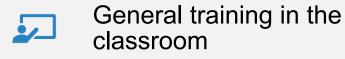






TRAINING







Complete a written test



Lift-specific training



3-year update



Retraining for incidents or observations



OTHER LIFT TECHNOLOGY

Operator login codes Remotely enable or disable the lift Damage or collision detection LED lights





HAZARD COMMUNICATION

OSHA Top 10 citations Most employees have exposures



HAZCOM BASICS



Training to be functional

How do I handle it?

How do I store it?

What are the hazards and symptoms of exposure?

What do I need to wear working with it? Find information



Training to be aware

Recognize chemicals Understand how to avoid contact





SAFETY DATA SHEETS

Who is going to gather and maintain SDSs?

Where will they be located so employees can access them?

When do they get updated?

How will they be filed?





ANNUAL AUDIT

Conducted by the program administrator

Interview employees

Chemical inventory

Observations of behaviors

Check temporary labeling



INTRO TO RESOURCE CONSERVATION AND RECOVERY ACT (RCRA)



- Promote and protect human health and the environment, conserve energy and resources.
- Reduce or eliminate the generation of hazardous wastes as expeditiously as possible.
- When hazardous waste is generated, hold the generator responsible through "cradle-to-grave" system.





"CRADLE TO GRAVE" Recycling Hazardous Waste Hazardous Waste Generation Transportation Treatment E PRINT SHOP WW CARE CO. DRY CLEAN DOCH Disposal

24







TEN PRINCIPLES OF HAZARDOUS WASTE MANAGEMENT





TEN PRINCIPLES OF HAZARDOUS WASTE MANAGEMENT (CONT'D)

